# HITACHI

**KAOHSIUNG HITACHI** ELECTRONICS CO., LTD P.O. BOX 26-27 2,13TH EAST ST. K.E.P.Z. KAOHSIUNG TAIWAN R.O.C. TEL:(07) 8211101(10 LINE) TELEX:81903 KHE FAX:(07) 821-5860

FOR MESSRS :

DATE : Oct.12.'99

#### CUSTOMER'S ACCEPTANCE SPECIFICATIONS

SP10Q003-T

|     | <u><u>CON</u></u>                 | <u>rents</u>             | <u>.                                    </u> |
|-----|-----------------------------------|--------------------------|--|
| No. | ITEM                              | SHEET No.                | PAGE   |
| 1   | COVER                             | 7B64PS 2701-SP10Q003-T-4 | 1-1/1  |
| 2   | RECORD OF REVISION                | 7B64PS 2702-SP10Q003-T-4 | 2-1/2~2/2                                    |
| 3   | MECHANICAL DATA                   | 7B64PS 2703-SP10Q003-T-4 | 3-1/1  |
| 4   | ABSOLUTE MAXIMUM RATINGS          | 7B64PS 2704-SP10Q003-T-4 | 4-1/1  |
| 5   | ELECTRICAL CHARACTERISTICS        | 7B64PS 2705-SP10Q003-T-4 | 5-1/1  |
| 6   | OPTICAL CHARACTERISTICS           | 7B64PS 2706-SP10Q003-T-4 | 6-1/1  |
| 7   | BLOCK DIAGRAM                     | 7B64PS 2707-SP10Q003-T-4 | 7-1/1  |
| 8   | INTERFACE TIMING CHART            | 7B64PS 2708-SP10Q003-T-4 | 8-1/3~3/3                                    |
| 9   | DIMENSIONAL OUTLINE               | 7B64PS 2709-SP10Q003-T-4 | 9-1/2~2/2                                    |
| 10  | QUALITY STANDARD                  | 7B64PS 2710-SP10Q003-T-4 | 10-1/3~3/3                                   |
| 11  | PRECAUTION IN DESIGN              | 7B64PS 2711-SP10Q003-T-4 | 11-1/3~3/3                                   |
| 12  | DESIGNATION OF LOT MARK           | 7B64PS 2712-SP10Q003-T-4 | 12-1/1                                       |
| 13  | PRECAUTION FOR USE                | 7B64PS 2713-SP10Q003-T-4 | 13-1/1                                       |
| 14  | DIGITIZER TECHNICAL SPECIFICATION | 7B64PS 2714-SP10Q003-T-4 | 14-1/4~4/4                                   |

\* WHEN PRODUCT WILL BE DISCONTINUED, CUSTOMER WILL BE INFORMED BY HITACHI WITH TWELVE MONTHS PRIOR ANNOUNCEMENT.

ACCEPTED BY;

PROPOSED BY; M.C. Chen

KAOHSIUNG HITACHI Sh. ELECTRONICS CO., LTD. No.

7B64PS 2701-SP10Q003-T-4

## RECORD OF REVISION

|                       | 011555  | N.L.            |   |                              |                                   |                            |               |                                  |                                 |                |  |
|-----------------------|---|-----------------|---|------------------------------|-----------------------------------|----------------------------|---------------|----------------------------------|---------------------------------|----------------|--|
| DATE<br>Dec.15.'98    | SHEET<br>7B64PS 270<br>SP10Q003-<br>PAGE 3-1/     | 03-<br>T-2<br>1 | 2.ADD TO  | DUCH                         | E HAS BE                          | JMMARY<br>EN CHA           |               |                                  |                                 |                |  |
|                       | 7B64PS 270<br>SP10Q003-<br>PAGE 5-1/ <sup>-</sup> | T-2             |   | )<br>D<br>CD-VS<br>ED:<br>D: | (2.6)<br>6 0°C<br>25°C            | (26.0)<br>(25.2)<br>→ 3.6V | 1.8<br>→<br>→ | 26.3<br>25.4<br>TYF<br>75<br>MIN | 3<br>4<br>9 M.<br>9<br>9<br>1 T | AX<br>90<br>YP |  |
|                       | 7B64PS 27(<br>SP10Q003-<br>PAGE 6-1/ <sup>;</sup> | T-2             | $\begin{array}{c c} - (3) & 2.0 & 4.0 \\ \hline CHANGED: & TYP \\ 1.CONTRAST RATIO & K=(12) \\ & \downarrow \\ & K=7 & (WITH T/P) \\ & K=12 & (NO T/D) \end{array}$ |                              |                                   |                            |               |                                  |                                 |                |  |
|                       | 7B64PS 270<br>SP10Q003-<br>PAGE 9-1/2             | T-2             | K=12 (NO T/P)<br>CHANGED ALL PAGE.  |                              |                                   |                            |               |                                  |                                 |                |  |
|                       | 7B64PS 270<br>SP10Q003-<br>PAGE 9-2/2             | T-2             | ADD INTERFACE PIN OF T/P  |                              |                                   |                            |               |                                  |                                 |                |  |
| May.12.'99            | 7B64PS270<br>SP10Q003-<br>PAGE 4-1/               | T-3             | CHANGED:<br>OPERATING TEMP. $0 \sim 40 \text{¢J}$ ; $0 \sim 50 \text{¢J}$   |                              |                                   |                            |               |                                  |                                 |                |  |
|                       | 7B64PS270<br>SP10Q003-<br>PAGE 5-1/ <sup>-</sup>  | T-3<br>1        | BRIGH   | SmA TY                       | (P. 90ma I<br>UNIFORM<br>ED CIRCU | MITY 50%                   |               |                                  | )mA M                           | AX             |  |
|                       | 7B64PS270<br>SP10Q003-<br>PAGE 9-1/2              | T-3<br>2        | CHANGE  | 2.8m<br>ADD                  | m MAX ; 3<br>DIMENSI              | •                          | MAX.          |                                  |                                 |                |  |
|                       | 7B64PS270<br>SP10Q003-<br>PAGE 9-2/2              | T-3             | CHANGE<br>PIN   |                              | (LOGIC GF                         | , <b>.</b>                 | D(SHIE        | LD GF                            | ROUNI                           | D)             |  |
|                       |   |                 | 1   | Oh                           |                                   |                            |               |                                  |                                 |                |  |
| AOHSIUNG<br>LECTRONIC |   | DATE            | Oct.12.'9   | 9 Sh.<br>9 No.               | 7B64PS                            | 2702-SP                    | 10Q003        | 3-T-4                            | PAGE                            | 2-1            |  |

# RECORD OF REVISION

| DATE         SHEET No.         SUMMARY           Oct. 12.'99         7B64PS 2705-<br>SP10Q003-T-4<br>PAGE 5-1/1         CHANGED:<br>VLCD-VSS $0^{\circ}C$ 27.4 → 26.9<br>VLCD-VSS $25^{\circ}C$ 26.3 → 25.8<br>40°C 25.4 → 24.9 |
|---|
| SP10Q003-T-4 $0^{\circ}C$ $27.4 \rightarrow 26.9$ PAGE 5-1/1       VLCD-VSS $25^{\circ}C$ $26.3 \rightarrow 25.8$   |
| 40°C 25.4 → 24.9  |
|   |
|   |
|   |
|   |
|   |
|   |
|   |
|   |
|   |
|   |
|   |
|   |
|   |
|   |
|   |
|   |
|   |
|   |
|   |
|   |
|   |
|   |
|   |
|   |
|   |
|   |
|   |
| AOHSIUNG HITACHI<br>LECTRONICS CO.,LTD DATE Oct.12.'99 Sh.<br>No. 7B64PS 2702-SP10Q003-T-4 PAGE 2   |

## 3. MECHANICAL DATA

| (1)  | PART NAME              | SP10Q003-T                               |
|------|------------------------|--|
| (2)  | MODULE SIZE            | 70.1 (W)mm * 92.1 (H)mm * 9.0 (D)mm MAX. |
| (3)  | EFFECTIVE DISPLAY AREA | 60.6 mm. * 79.8 mm.                      |
| (4)  | DOT SIZE               | 0.225 (W)mm * 0.225 (H)mm                |
| (5)  | DOT PITCH              | 0.24 (W)mm * 0.24 (H)mm                  |
| (6)  | NUMBER OF DOTS         | 240 (W) * 320 (H) DOTS                   |
| (7)  | DUTY                   | 1/320                                    |
| (8)  | BIAS                   | 1/18                                     |
| (9)  | LCD                    | FILM TYPE BLACK/WHITE (POSITIVE          |
|      |                        | TYPE)                                    |
|      |                        | THE UPPER POLARIZER IS GLARE TYPE.       |
|      |                        | THE BOTTOM POLARIZER IS                  |
|      |                        | TRANSFLECTIVE TYPE.                      |
| (10) | VIEWING DIRECTION      | 6 O'CLOCK                                |
| (11) | BACKLIGHT              | LED (COLOR:WHITE)                        |
| (12) | TOUCH PANEL            | ANALOG RESISTIVE                         |
|      |                        | LINEARITY : +/-1.5%                      |
|      |                        | HARDNESS : 2H                            |
|      |                        | TRANSPARENCY : 80%                       |
|      |                        | SURFACE TYPE : NON-GLARE                 |
|      |                        |  |
|      |                        |  |

| KAOHSIUNG HITACHI   |      |            | Sh. |                          |      |       |
|---------------------|------|------------|-----|--------------------------|------|-------|
| ELECTRONICS CO.,LTD | DATE | Oct.12.'99 | No. | 7B64PS 2703-SP10Q003-T-4 | PAGE | 3-1/1 |

# 4. ABSOLUTE MAXIMUM RATINGS4.1 ELECTRICAL ABSOLUTE MAXIMUM RATINGS.

VSS=0V:STANDARD

| ITEM                      | SYMBOL  | MIN. | MAX.    | UNIT | COMMEN   |
|---------------------------|---------|------|---------|------|----------|
|                           |         |      |         |      | Т        |
| POWER SUPPLY FOR LOGIC    | VDD-VSS | -0.3 | 7.0     | V    |          |
| POWER SUPPLY FOR LC DRIVE | VLCD-V0 | 0    | 36.0    | V    |          |
| INPUT <u>VOLTAGE</u>      | Vi      | -0.3 | VDD+0.3 | V    | NOTE 1,2 |

NOTE 1. DISP.OFF,YD, LOAD, CP,D0~D3,M.

NOTE 2. MAKE CERTAINS YOU ARE GROUNDED WHEN HANDLING LCM.

4.2 ENVIRONMENTAL ABSOLUTE MAXIMUM RATINGS.

| ITEM                | OPE    | RATING   | ST     | ORAGE    | COMMENT              |
|---------------------|--------|----------|--------|----------|----------------------|
|                     | MIN.   | MAX.     | MIN.   | MAX.     |                      |
| AMBIENT TEMPERATURE | 0°C    | 50°C     | -20°C  | 60°C     | NOTE 2,3             |
|                     |        | NOTE 4   |        | NOTE 4   |                      |
| HUMIDITY            | N      | OTE 1    | Ν      | IOTE 1   | WITHOUT CONDENSATION |
| CORROSIVE GAS       | NOT AC | CEPTABLE | NOT AC | CEPTABLE |                      |

NOTE (1) 40°C 85%RH.....150HRS(POLARIZER & ADHESIVE TAPE DAMAGE ACCEPTED) 40°C 85%RH.....48HRS(POLARIZER & ADHESIVE TAPE DAMAGE NO ACCEPTED)

NOTE (2) Ta AT-20°C <48HRS, AT 60°C <168HRS.

- NOTE (3) BACKGROUND COLOR CHANGES SLIGHTLY DEPENDING ON AMBIENT TEMPERATURE . THIS PHENOMENON IS REVERSIBLE.
- NOTE (4) THERE ARE POSSIBLITY THAT COLOR UN-UNIFORMITY HAPPENED WHILE OPERATING AT  $40^\circ\text{C}\sim50\ensuremath{\,\wp}J$  .

| KAOHSIUNG HITACHI    |      |            | Sh. |                          |      |       |
|----------------------|------|------------|-----|--------------------------|------|-------|
| ELECTRONICS CO.,LTD. | DATE | Oct.12.'99 | No. | 7B64PS 2704-SP10Q003-T-4 | PAGE | 4-1/1 |

| 5. ELECTRICAL CHARA   |           |                |        |      |        |      |
|-----------------------|-----------|----------------|--------|------|--------|------|
| 5.1 ELECTRICAL CHARAC | TERISTICS | OF LCD         |        |      |        |      |
| ITEM                  | SYMBOL    | CONDITION      | MIN.   | TYP. | MAX.   | UNIT |
| POWER SUPPLY VOLTAGE  | VDD-VSS   |                | 2.7    | 3.3  | 4.7    | V    |
| FOR LOGIC             |           | -              | 2.1    | 5.5  | 7.7    | v    |
| POWER SUPPLY VOLTAGE  | VLCD-VSS  |                | 26.0   |      | 33.0   | V    |
| FOR LC DRIVING        |           | -              | 20.0   | -    | 55.0   | v    |
| INPUT VOLTAGE         | VI        | H LEVEL        | 0.8VDD | I    | VDD    | V    |
| NOTE 1                | VI        | L LEVEL        | 0      | -    | 0.2VDD | V    |
| POWER SUPPLY CURRENT  | IDD       | VDD-VSS=3.3V   |        | 0.3  |        | m۸   |
| FOR LOGIC NOTE 2      |           | VLCD-VSS=26.3V | -      | 0.5  | -      | mA   |
| POWER SUPPLY CURRENT  |           | VDD-VSS=3.3V   |        | 1.8  |        | m ^  |
| FOR LC DRIVING NOTE 2 | ILCD      | VLCD-VSS=26.3V | -      | 1.0  | -      | mA   |
| RECOMMENDED           |           | Ta= 0°C , θ=0° | -      | 26.9 | -      | V    |
| LC DRIVING VOLTAGE    | VLCD-VSS  | Ta=25°C , θ=0° | -      | 25.8 | -      | V    |
| NOTE 3                |           | Ta=40°C , θ=0° | -      | 24.9 | -      | V    |
| FRAME FREQUENCY       | fYD       |                | 70     |      | 120    | Hz   |
| NOTE 4                |           | -              | 70     | -    | 120    | ΙΙΖ  |

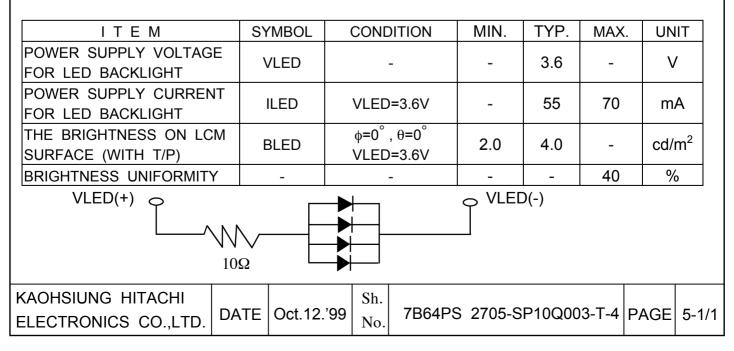
NOTE (1) DISP. OFF, YD, LOAD, CP, D0~D3.

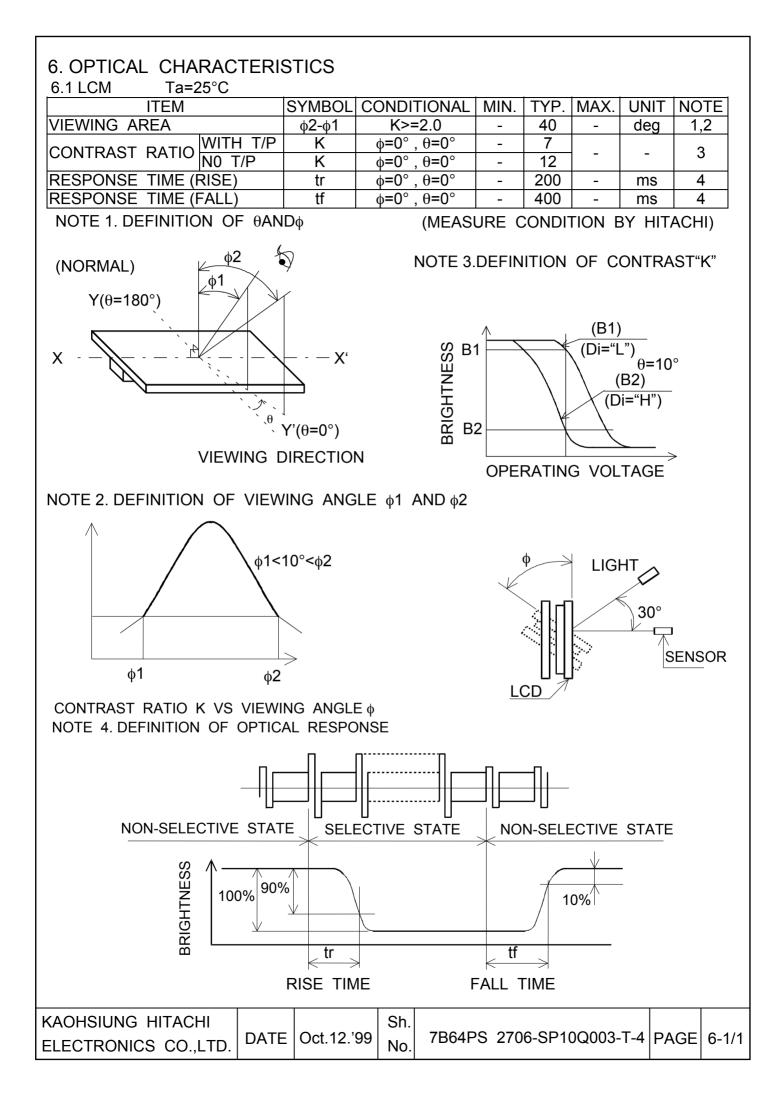
NOTE (2) fYD=75Hz , ALL "Q" PATTERN VLCD-VSS=26.3V , Ta=25°C.

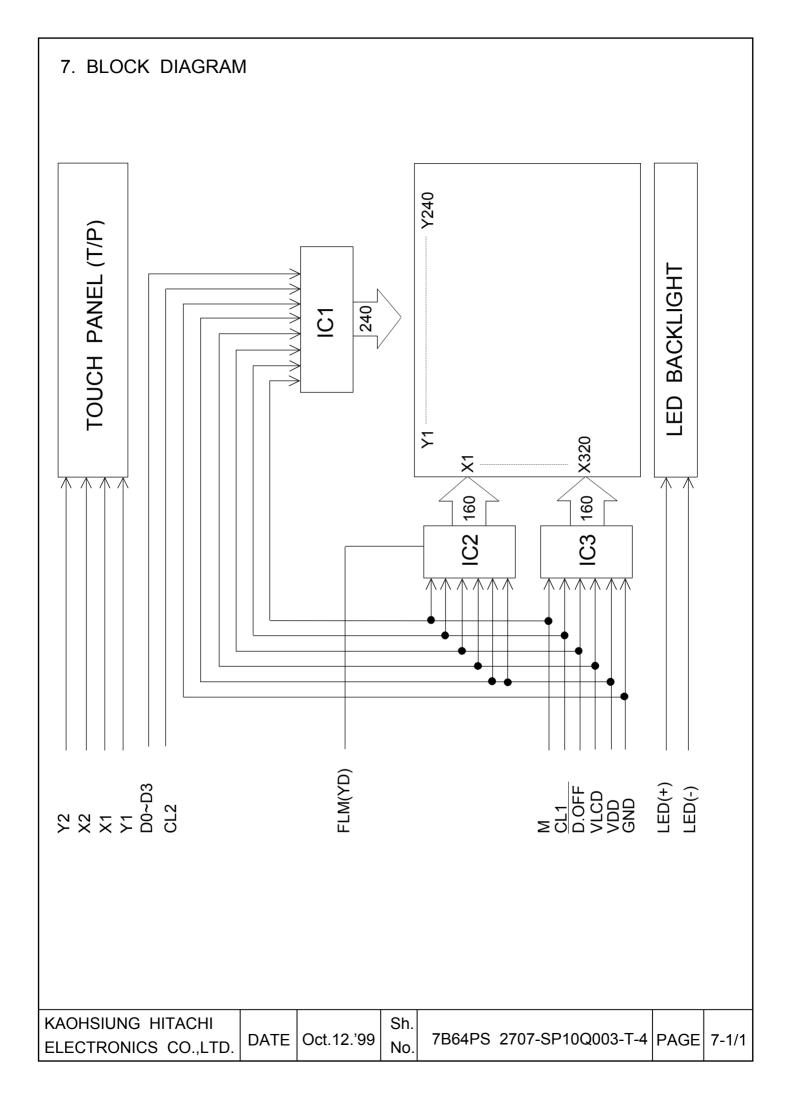
NOTE (3) RECOMMENDED LC DRIVING VOLTAGE FLUCTUATE ABOUT +/-1.0V BY EACH MODULE. TEST PATTERN IS ALL "Q".

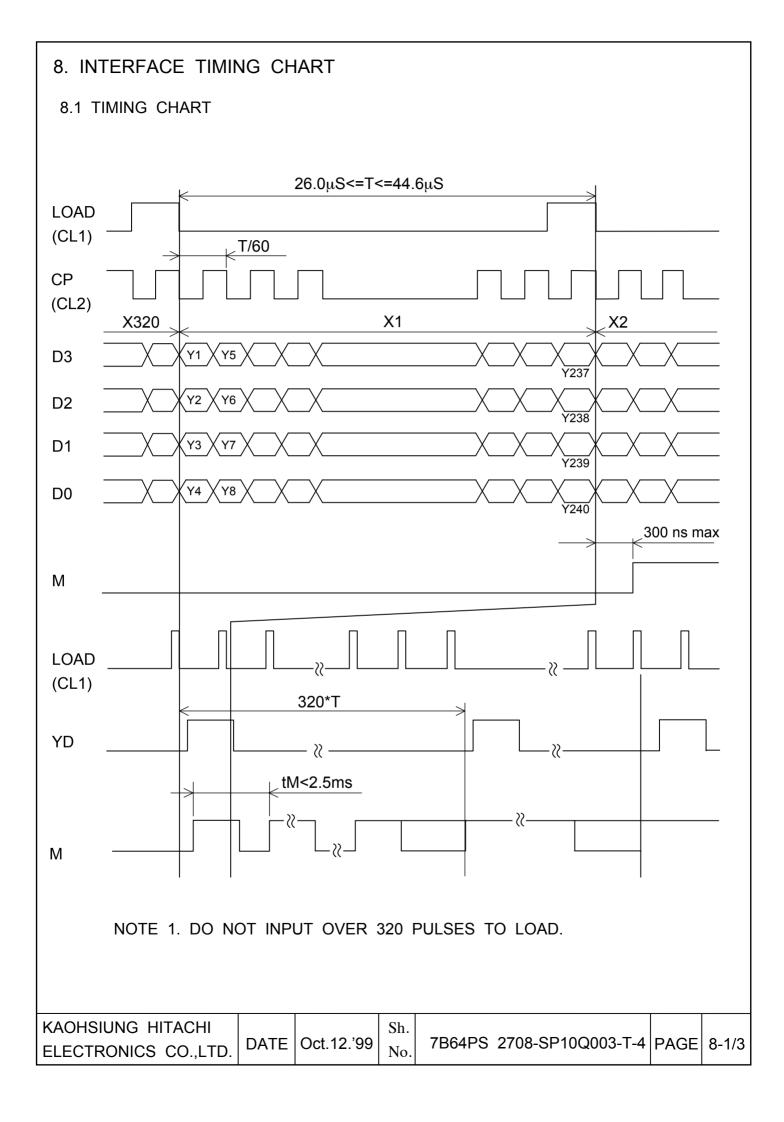
NOTE (4) NEED TO MAKE SURE OF FLICKING AND RIPPING OF DISPLAY WHEN SETTING THE FRAME FREQUENCY IN YOUR SET.

5.2 ELECTRICAL CHARACTERISTICS OF LED BACKLIGHT



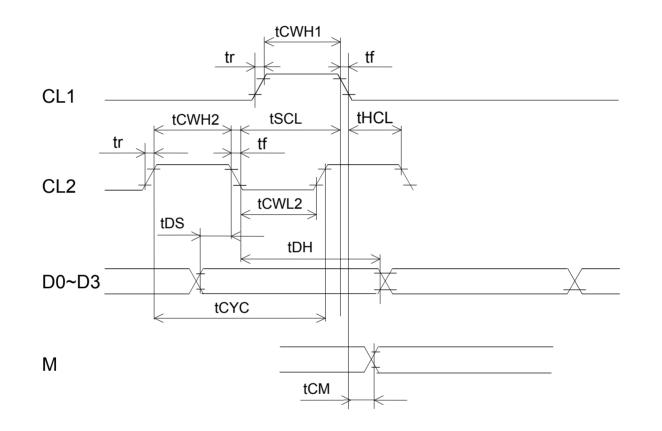




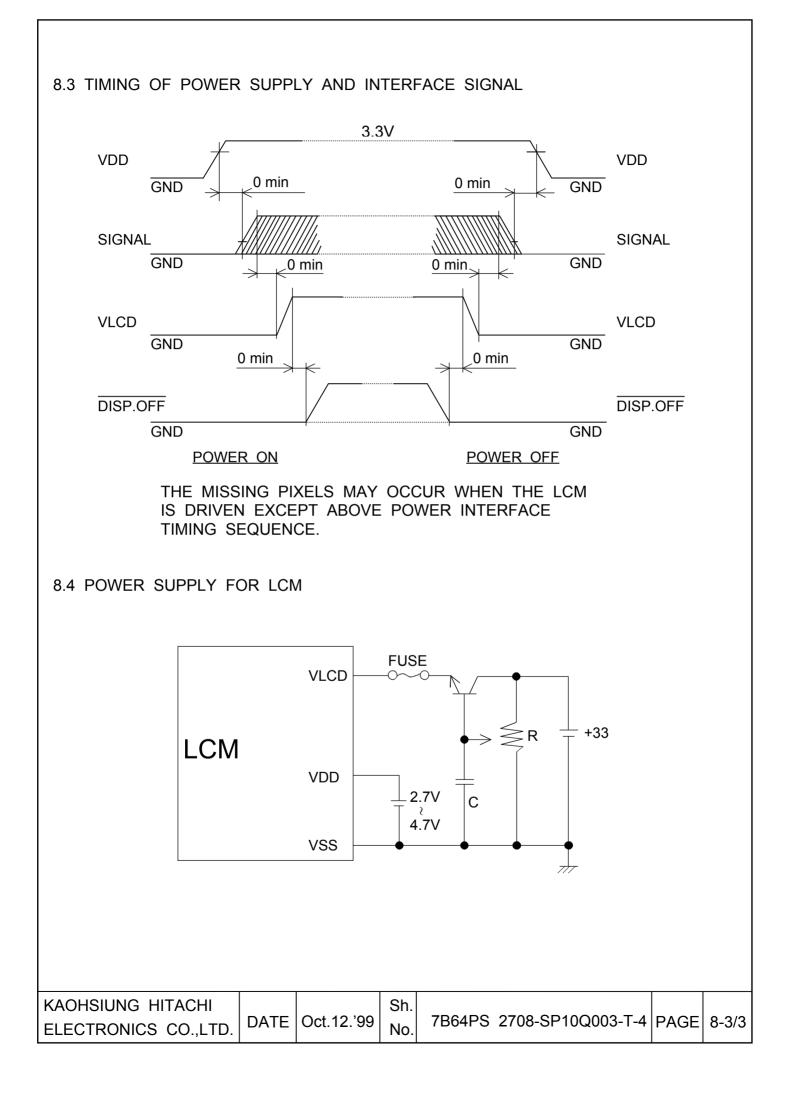


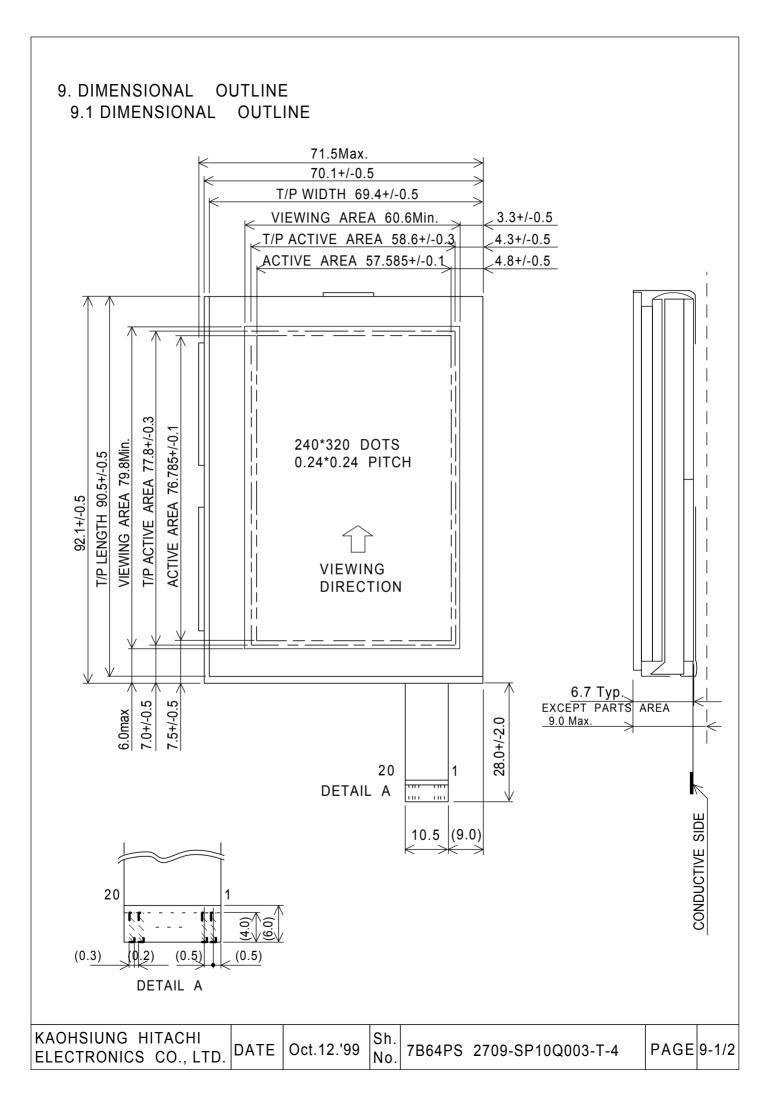
#### 8.2 TIMING CHARACTERISTICS

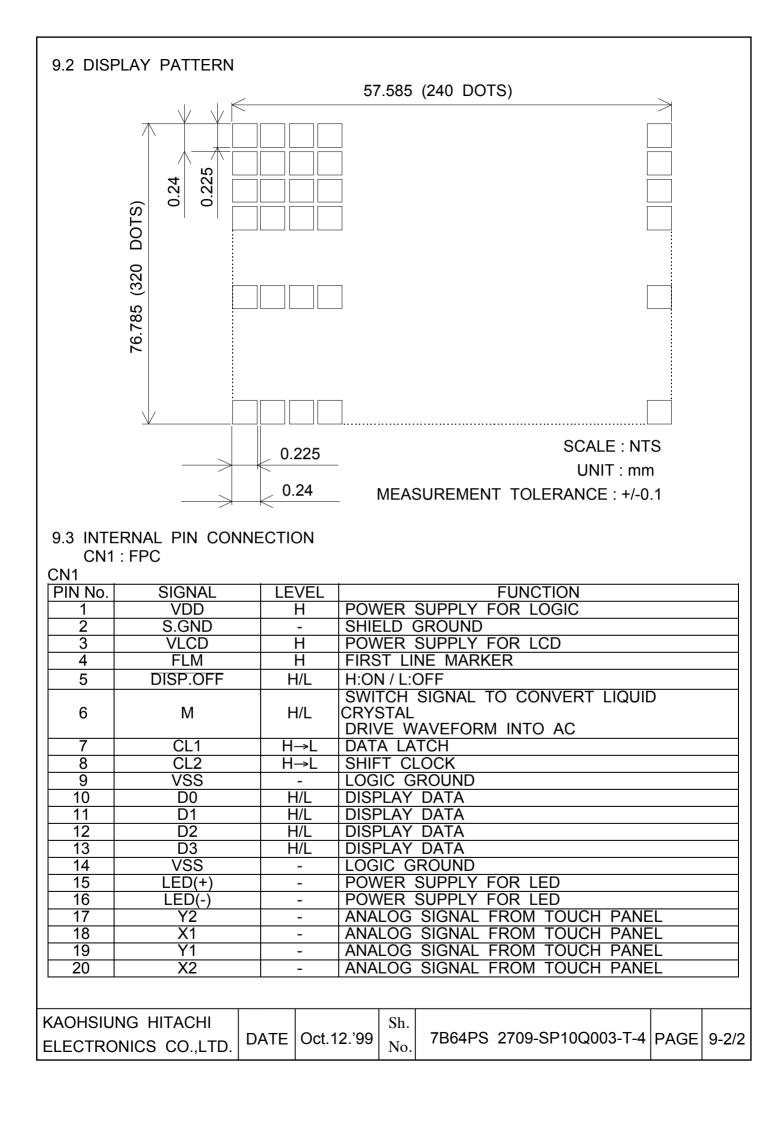
| ITEM                 | SYMBOL | MIN. | TYP. | MAX. | UMIT |
|----------------------|--------|------|------|------|------|
| CL1 PULSE WIDTH "H"  | tCWH1  | 20   | -    | -    | ns   |
| CL2 PULSE WIDTH "H"  | tCWH2  | 15   | -    | -    | ns   |
| CL2 PULSE WIDTH "L"  | tCWL2  | 15   | -    | -    | Ns   |
| CLOCK CIRCLE TIME    | tCYC   | 60   | -    | I    | ns   |
| CLOCK SET UP TIME    | tSCL   | 100  | -    | I    | ns   |
| CLOCK HOLD TIME      | tHCL   | 100  | -    | -    | ns   |
| CLOCK RISE FALL TIME | tr,tf  | -    | -    | 50   | ns   |
| DATA SET UP TIME     | tDS    | 8    | -    | I    | ns   |
| DATA HOLD TIME       | tDH    | 19   | -    | -    | ns   |
| M PHASE DIFFERENCE   | tCM    | -    | -    | 300  |      |



| KAOHSIUNG HITACHI    |      |            | Sh. |                          |      |       |
|----------------------|------|------------|-----|--------------------------|------|-------|
| ELECTRONICS CO.,LTD. | DATE | Oct.12.'99 | No. | 7B64PS 2708-SP10Q003-T-4 | PAGE | 8-2/3 |



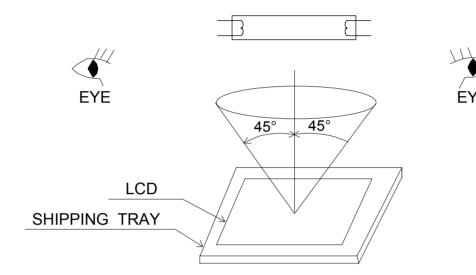




#### 10. QUALITY STANDARD

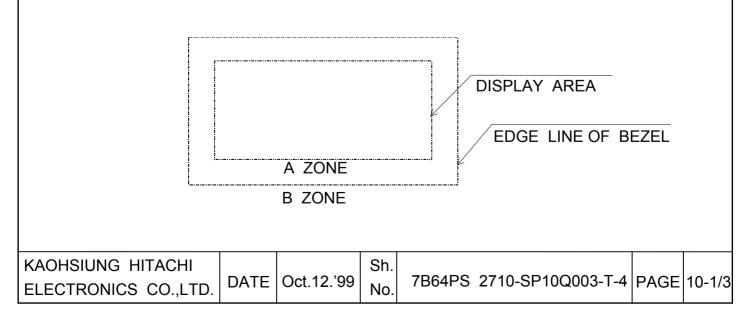
10.1 APPEARANCE INSPECTION CONDITIONS (IN THE EFFECTIVE VIEWING AREA)

VISUAL INSPECTION UNDER SINGLE 20W FLUORECENT LAMP WITH EYES TO LCD DISTANCE 25cm AND LAMP TO LCD DISTANCE 25 TO 30cm. VIEWING ANGLE SHOULD BE SMALLER THAN 45°. THE LINE OF SIGHT FOR INSPECTION SHALL BE INSIDE THE HALF SECTION OF A CONE WHICH CONSISTED OF LINE SEGMENT 45° TO THE AXIS WITH VERTEX AT CENTER OF LCD. THE CONE AXIS PERPENDICULAR TO THE LCD AND PASSING THROUGH THE FLUORESCENT LAMP.



10.2 DEFINITION OF EACH ZONE

- A ZONE : WITHIN THE DISPLAY AREA SPECIFIED AT PAGE 9-1/2 OF THIS DOCUMENT.
- B ZONE : AREA BETWEEN THE EDGE LINE OF BEZEL AND THE DISPLAY AREA LINE SPECIFIED AT PAGE 9-1/2 OF THIS DOCUMENT.



#### 10.3 APPEARENCE SPECIFICATION

\*) IF THE PROBLEM OCCURES, ABOUT THIS ITEM THE RESPONSIBLE PERSON OF BOTH PARTY (CUSTOMER AND HITACHI) WILL DISCUSS MORE DETAIL.

|   | ITEM                     |  |   | CRIT  | ERIA                                |   | Α | В |  |
|---|--------------------------|--|---|---|-------------------------------------|---|---|---|--|
|   | SCRATCHES                | DISTINGUISH  |   |   |                                     |   | * | - |  |
|   | DENT                     | SAME AS A  |   |   |                                     | SAIVIFLE)   | * | - |  |
|   | WRINKLES IN POLARIZER    |  |   |   |                                     |   | * | - |  |
|   | BUBBLES                  | AVERAGE  | DIAM  |   |                                     | IUM NUMBER  | * | - |  |
|   |                          | D(m  | ,   |   |                                     |   | _ |   |  |
| L |                          | 0.2 <d< td=""><td>&lt;=0.2</td><td></td><td></td><td>IGNORE</td><td></td><td></td></d<>  | <=0.2   |   |                                     | IGNORE  |   |   |  |
|   |                          | 0.2 <d< td=""><td></td><td></td><td></td><td><u>12</u><br/>3</td><td>+</td><td>-</td></d<>   |   |   |                                     | <u>12</u><br>3                                      | + | - |  |
|   | NOTE (1)                 | 0.3 <d< td=""><td></td><td>)</td><td></td><td>NONE</td><td></td><td></td></d<>   |   | )   |                                     | NONE  |   |   |  |
| С | STAINS,                  | 0.5~L  | )   |   | ENTOUS                              | NONE  |   |   |  |
| C | FOREIGN                  | LENGTH   |   | 1   | DTH                                 | MAXIMUM NUMBER                                      |   |   |  |
|   | MATERIALS                | LENGTH<br>L(mm)  |   |   | mm)                                 | ACCEPTABLE  |   |   |  |
|   | DARK SPOT                | L<=2.0   |   | ,   | (<=0.03                             | IGNORE  |   | * |  |
| D | DAINE OF OT              | L<=2.0<br>L<=3.0   |   | 0.03 <w< td=""><td></td><td>6</td><td>+</td><td>*</td></w<> |                                     | 6   | + | * |  |
| D |                          | L<-3.0   |   |   |                                     |   | _ |   |  |
|   |                          |  | - 0.05 <w none<br="">ROUND</w>                |   |                                     |   |   |   |  |
|   |                          | AVERAGE DIA-   |   |   |                                     |   | _ |   |  |
|   |                          | METER D(m  |   |   |                                     | SPACE   |   |   |  |
|   |                          | D<0.2  |   |   | IORE                                |   |   | * |  |
|   |                          | 0.2 <=D<0.3  |   |   | 8                                   | 10 mm   | + |   |  |
|   |                          | 0.33 <=D   | 5   | 1   | ONE                                 | -   |   |   |  |
|   |                          | THE WHOLE  |   |   | _                                   | ROUND = 10  | - |   |  |
|   | NOTE (1)(2)              | THOSE WIPE   | ח ט   | T FASIL'  | Y ARE AC                            | CEPTARI E   | 0 | 0 |  |
|   | COLOR TONE               | TO BE JUDG   |   |   |                                     |   | 0 | - |  |
|   | COLOR UNIFORMITY         | SAME AS A  |   |   |                                     | O/ WII EE   | Ō | _ |  |
|   | PINHOLE                  | AVERAGE<br>D(m   | DIAM  |   |                                     | 1UM NUMBER<br>CEPTABLE                              |   |   |  |
|   |                          |  | =0.15   | =   |                                     | -   |   |   |  |
|   |                          | _  | )   |   |                                     |   |   |   |  |
|   |                          | 0.15 <d<< td=""><td>=0.3</td><td></td><td></td><td>IGNORE<br/>10</td><td>-</td><td></td></d<<>   | =0.3  |   |                                     | IGNORE<br>10  | - |   |  |
|   | NOTE (1)                 | 0.15 <d<<br>C&lt;</d<<br>  |   |   |                                     | 10  | - |   |  |
|   | NOTE (1)<br>CONTRAST     | C<   | =0.01   | 1   |                                     | 10<br>IGNORE  | - |   |  |
|   | · · ·                    | C<   | =0.01   |   |                                     | 10<br>IGNORE<br>JM MINIMUM                          | - |   |  |
|   | CONTRAST                 | C<<br>AVERAGE  | =0.01   | 1   | MAXIMU                              | 10<br>IGNORE<br>IM MINIMUM<br>IR SPACE              |   | _ |  |
|   | CONTRAST<br>IRREGULARITY | C<<br>AVERAGE<br>DIAMETER  | :=0.01<br>CON <sup>-</sup>                    | 1   | MAXIMU                              | 10<br>IGNORE<br>JM MINIMUM<br>R SPACE<br>BLE        | 0 | - |  |
|   | CONTRAST<br>IRREGULARITY | C<<br>AVERAGE<br>DIAMETER<br>D (mm)<br>D<=0.2<br>5<br>0.25 <d<=0.3< td=""><td><u>=0.01</u><br/>CON<sup>-</sup><br/>T(</td><td>1<br/>TRAST</td><td>MAXIML<br/>NUMBE<br/>ACCEPTA</td><td>10<br/>IGNORE<br/>JM MINIMUM<br/>R SPACE<br/>BLE</td><td>0</td><td>-</td></d<=0.3<> | <u>=0.01</u><br>CON <sup>-</sup><br>T(        | 1<br>TRAST  | MAXIML<br>NUMBE<br>ACCEPTA          | 10<br>IGNORE<br>JM MINIMUM<br>R SPACE<br>BLE        | 0 | - |  |
|   | CONTRAST<br>IRREGULARITY | C<<br>AVERAGE<br>DIAMETER<br>D (mm)<br>D<=0.2<br>5   | <u>=0.01</u><br>CON <sup>-</sup><br>T(<br>JUD | 1<br>TRAST<br>D BE  | MAXIML<br>NUMBE<br>ACCEPTA<br>IGNOR | 10<br>IGNORE<br>JM MINIMUM<br>R SPACE<br>BLE<br>E - | 0 | - |  |

| KAOHSIUNG HITACHI    |      |            | Sh. |                          |      |        | l |
|----------------------|------|------------|-----|--------------------------|------|--------|---|
| ELECTRONICS CO.,LTD. | DATE | Oct.12.'99 | No. | 7B64PS 2710-SP10Q003-T-4 | PAGE | 10-2/3 |   |

| ٧o.       | ITEM                               | ITEM CRITERIA  |                 |                                 |                  | Α | В    |
|-----------|------------------------------------|----------------|-----------------|---------------------------------|------------------|---|------|
| L         | CONTRAST<br>IRREGULARITY<br>(LONE) | WIDTH<br>W(mm) | LENGTH<br>L(mm) | MAXIMUM<br>ACCEPTABLE<br>NUMBER | MINIMUM<br>SPACE |   |      |
| A PAIR OF |                                    | W<=0.25        |                 | 2                               | 20mm             |   |      |
| С         | SCRATCH)                           | W<=0.2         | L<=1.5          | 3                               | 20mm             | 0 | -    |
|           |                                    | W<=0.15        | L<=2.0          | 3                               | 20mm             |   |      |
| D         |                                    | W<=0.1         | L<=3.0          | 4                               | 20mm             |   |      |
|           | NOTE (2)                           | THE WHOLE      | NUMBER <        | =6                              |                  |   |      |
|           | RUBBING SCRATCH                    | TO BE JUDG     | ED BY HITA      | CHI LIMIT STAN                  | IDARD            | 0 | -    |
| ڡ         | a                                  | c              |                 |                                 |                  | b |      |
| q         |                                    |                |                 | C                               | AVERAGE          |   | ETEF |
| - /       |                                    |                | I L AND W       | <u>a+b</u><br>2 =D<br>C         | AVERAGE          |   | ETEF |

| KAOHSIUNG HITACHI    | DATE | 0.140.200  | Sh. |                                     |
|----------------------|------|------------|-----|-------------------------------------|
| ELECTRONICS CO.,LTD. | DATE | Oct.12.'99 | No. | 7B64PS 2710-SP10Q003-T-4 PAGE 10-3/ |

#### 11. PRECAUTION IN DESIGN

11.1 LC DRIVING VOLTAGE (VLCD) AND VIEWING ANGLE RANGE. SETTING VLCD OUT OF THE RECOMMENDED CONDITION WILL BE A CAUSE FOR A CHANGE OF VIEWING ANGLE RANGE.

- 11.2 CAUTION AGAINST STATIC CHARGE AS THIS MODULE IS PROVIDED WITH C-MOS LSI, THE CARE TO TAKE SUCH A PRECAUTION AS TO GROUNDING THE OPERATOR'S BODY IS REQUIRED WHEN HANDLING IT.
- 11.3 POWER ON SEQUENCE

INPUT SIGNALS SHOULD NOT BE APPLIED TO LCD MODULE BEFORE POWER SUPPLY VOTAGE IS APPLIED AND REACHES TO SPECIFIED VOLTAGE (3.3+/-10%). IF ABOVE SEQUENCE IS NOT KEPT, C-MOS LSIS OF LCD MODULES MAY BE DAMAGED DUE TO LATCH UP PROBLEM.

- **11.4 PACKAGING** 
  - (1) NO. LEAVING PRODUCTS IS PREFERABLE IN THE PLACE OF HIGH HUMIDITY FOR A LONG PERIOD OF TIME. FOR THEIR STORAGE IN THE PLACE WHERE TEMPERATURE IS 35° OR HIGHER, SPECIAL CARE TO PREVENT THEM FROM HIGH HUMIDITY IS REQUIRED. A COMBINATION OF HIGH TEMPERATURE AND HIGH HUMIDITY MAY CAUSE THEM POLARIZATION DEGRADATION AS WELL AS BUBBLE GENERATION AND POLARIZER PEEL-OFF. PLEASE KEEP THE TEMPERATURE AND HUMIDITY WITHIN THE SPECIFIED RANGE FOR USE AND STORING.
  - (2) SINCE UPPER POLARIZERS AND LOWER ALUMINUM PLATES TEND TO BE EASILY DAMAGED, THEY SHOULD BE HANDLED WITH FULL CARE SO AS NOT TO GET THEM TOUCHED, PUSHED OR RUBBED BY A PIECE OF GLASS. TWEEZERS AND ANYTHING ELSE WHICH ARE HARDER THAN A PENCIL LEAD 3H.
  - (3) AS THE ADHESIVES USED FOR ADHERING UPPER/LOWER POLARIZERS AND ALUMINUM PLATES ARE MADE OF ORGANIC SUBSTANCES WHICH WILL BE DETERIORATED BY A CHEMICAL REACTION WITH SUCH CHEMICALS AS ACETONE, TULUENE, ETHANOLE AND ISOPROPYLALCOHOL. THE FOLLOWING SOLVENTS ARE RECOMMENDED FOR USE:

NORMAL HEXANE PLEASE CONTACT US WHEN IT IS NECESSARY FOR YOU TO USE CHAMICALS OTHER THAN THE ABOVE.

- (4) LIGHTLY WIPE TO CLEAR THE DIRTY SURFACE WITH ABSORBENT COTTON WASTE OR OTHER SOFT MATERIAL LIKE CHAMOIS, SOAKED IN THE CHAMICALS RECOMMENDED WITHOUT SCRUBBING IT HARDLY. TO PREVENT THE DISPLAY SURFACE FROM DAMAGE AND KEEP THE APPEARANCE IN GOOD STATE, IT IS SUFFICIENT, IN GENERAL, TO WIPE IT WITH ABSORBENT COTTON.
- (5) IMMEDIATELY WIPE OFF SALIVA OR WATER DROP ATTACHED ON THE DISPLAY AREA BECAUSE ITS LONG PERIOD ADHERANCE MAY CAUSE DEFORMATION OR FADED COLOR ON THE SPOT.
- (6) FOGY DEW DEPOSITED ON THE SURFACE AND CONTACY TERMINALS DUE TO COLDENESS WILL BE CAUSE FOR POLARIZER DAMAGE, STAIN AND DIRT ON PRODUCT. WHEN NECESSARY TO TAKE OUT THE PRODUCTS FORM SOME PLACE AT LOW TEMPERATURE FOR TEST, ETC. IT IS REQUIRED FOR THEM TO BE WARMED UP IN A CONTAINER ONCE AT THE TEMPERATURE HIGHER THAN THAT OF ROOM.
- (7) TOUCHING THE DISPLAY AREA AND CONTANT TERMINALS WITH BARE HANDS AND CONTAMINATING THEM ARE PROHIBITED, BECAUSE THE STAIN ON THE DISPLAY AREA AND POOR INSULATION BETWEEN TERMINALS ARE OFTEN CAUSED BY BEING TOUCHED BY BARE HANDS. (THERE ARE SOME COSMETICS DETRIMENTAL TO POLARIZERS.)
- (8) IN GENERAL THE QUALITY OF GLASS IS FRAGILE SO THAT IT TENDS TO BE CRACKED OR CHIPPED IN HANDLING, SPECIALLY ON ITS PERPHERY. BECAUSE BE CAREFUL NOT TO GIVE IT SHARP SHOCK CAUSED BY DROPPING DOWN, ETC.

11.5 CAUTION FOR HANDING

THIS LCM (240\*320) HAS NO METAL FRAME AND FRONT BEZEL TO PROTECT TCP(TAPE CARRIER PACKAGE). TCP DRIVER IS VERY WEAK AGAINST ANY MECHANICAL STRESS. IF SUCH STRESS APPLIED, OPEN CIRCUIT OF TCP DRIVER MAY OCCUR. AND IT CAN'T BE REPAIRED. PLEASE NOTICE THAT THIS LCM SHOULD BE HANDLED WITH ENOUGH CARE AS FOLLOWS.

- (1) WHEN HANDLING, HOLD LCD GLASS TO AVOID DAMAGEING TCP. DO NOT HOLD PCB(PRINTED CIRCUIT BOARD).
- (2) AFTER INCOMING INSPECTION OF THIS LCM, WHEN TAKING OFF INTERFACE CABLE, BE CAREFUL NOT TO MAKE ANY MECHANICAL STRESS TO TCP, SUCH AS BENDING AND TWISTING.

| KAOHSIUNG HITACHI    |      |            | Sh. |                          |      |        |
|----------------------|------|------------|-----|--------------------------|------|--------|
| ELECTRONICS CO.,LTD. | DATE | Oct.12.'99 | No. | 7B64PS 2711-SP10Q003-T-4 | PAGE | 11-2/3 |

#### 11.6 CAUTION FOR OPERATION

- (1) IT IS AN INDISPENSABLE CONDITION TO DRIVE LCD'S WITHIN THE SPECIFIED VOLTAGE LIMIT SINCE THE HIGHER VOLTAGE THAN THE LIMIT CAUSES THE SHORTER LCD LIFE. AN ELECTROCHEMICAL REACTION DUE TO DIRECT CURRENT CAUSES LCD'S UNDESIRABLE DETERIORATION, SO THAT THE USE OF DIRECT CURRENT DRIVER SHOULD BE AVOIDED.
- (2) RESPONSE TIME WILL BE EXTREMELY DELAYED AT LOWER TEMPERATURE THAN THE OPERATING TEMPERATURE RANGE AND ON THE OTHER HAND AT HIGHER TEMPERATURE LCD'S SHOW DARK BULE COLOR IN THEM. HOWEVER THOSE PHENOMENA DO NOT MEAN MALFUNCTION OR OUT OF ORDER WITH LCD'S WHICH WILL COME BACK IN THE SPECIFIED OPERATING TEMPERATURE RANGE.
- (3) IF THE DISPLAY AREA IS PUSHED HARD DURING OPERATION, SOME FONT WILL BE ABNORMALLY DISPLAYED BUT IT RESUMES NORMAL CONDITION AFTER TURNING OFF ONCE.
- (4) A SLIGHT DEW DEPOSITING ON TERMINALS IS A CAUSE FOR ELECTROCHEMICAL REACTION RESULTING IN TERMINAL OPEN CIRCUIT. USAGE UNDER THE RELATIVE CONDITION OF 40°C 50%RH OR LESS IS REQUIRED.

#### 11.7 STORAGE

IN CASE OF STORING FOR A LONG PERIOD OF TIME (FOR INSTANCE, FOR YEARS) FOR THE PURPOSE OF REPLACEMENT USE, THE FOLLOWING WAYS ARE RECOMMENDED.

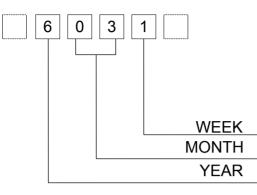
- (1) STORAGE IN A PLOYETHYLENE BAG WITH THE OPENING SEALED SO AS NOT TO ENTER FRESH AIR OUTSIDE IN IT, AND WITH NO DESICCANT.
- (2) PLACING IN A DARK PLACE WHERE NEITHER EXPOSURE TO DIRECT SUNLIGHT NOR LIGHT IS, KEEPING TEMPERATURE IN THE RANGE FROM 0 DEGREE C TO 35 DEGREE C
- (3) STORING WITH NO TOUCH ON POLARIZER SURFACE BY ANYTHING ELSE. (IT IS RECOMMENDED TO STORE THEM AS THEY HAVE BEEN CONTAINED IN THE INNER CONTAINER AT THE TIME OF DELIVERY ROM US.)

#### 11.8 SAFETY

- (1) IT IS RECOMMENDABLE TO CRASH DAMAGED OR UNNECESSARY LCDS INTO PIECES AND WASH OFF LIQUID CRYSTAL BY EITHER OF SOLVENTS SUCH AS ACETONE AND ETHANOL, WHICH SHOUD BE BURNED UP LATER.
- (2) WHEN ANY LIQUID LEAKED OUT OF A DAMAGED GLASS CELL COMES IN CONTACT WITH YOUR HANDS, PLEASE WASH IT OFF WELL WITH SOAP AND WATER.

| KAOHSIUNG HITACHI    |      |            | Sh. |                          |      |        |
|----------------------|------|------------|-----|--------------------------|------|--------|
| ELECTRONICS CO.,LTD. | DATE | Oct.12.'99 | No. | 7B64PS 2711-SP10Q003-T-4 | PAGE | 11-3/3 |

#### 12. DESIGNATION OF LOT MARK LOT MARK LOT MARK IS CONSISTED OF 4 DIGHT NUMBER.



| YEAR | FIGURE IN |
|------|-----------|
|      | LOT MARK  |
| 1998 | 8         |
| 1999 | 9         |
| 2000 | 0         |
| 2001 | 1         |
| 2002 | 2         |

#### NOTE 1. SOME PRODUCTS HAVE ALPHABET AT THE END OR THE FIRST.

|       | FIGURE IN |       | FIGURE IN |
|-------|-----------|-------|-----------|
| MONTH | LOT MARK  | MONTH | LOT MARK  |
| JAN.  | 01        | JULY. | 07        |
| FEB.  | 02        | AUG.  | 08        |
| MAR.  | 03        | SEPT. | 09        |
| APR.  | 04        | OCT.  | 10        |
| MAY.  | 05        | NOV.  | 11        |
| JUNE. | 06        | DEC.  | 12        |

| FIGURE IN |
|-----------|
| LOT MARK  |
|           |
| 1         |
| 2         |
| 3         |
| 4         |
| 5         |
|           |

LOCATION OF LOT MARK : ON THE BACK SIDE OF LCM

6031T

T: MADE IN TAIWAN.

| KAOHSIUNG HITACHI    |      |            | Sh. |                          |      |        |
|----------------------|------|------------|-----|--------------------------|------|--------|
| ELECTRONICS CO.,LTD. | DATE | Oct.12.'99 | No. | 7B64PS 2711-SP10Q003-T-4 | PAGE | 12-1/1 |

#### 13. PRECAUTIPON FOR USE

- (1) A LIMIT SAMPLE SHOULD BE PROVIDED BY THE BOTH PARTIES ON AN OCCASION WHEN THE BOTH PARTIES AGREED ITS NECESSITY. JUDGEMENT BY A LIMIT SAMPLE SHALL TAKE EFFECT AFTER THE LIMIT SAMPLE HAS BEEN ESTABLISHED AND CONFIRMED BY THE BOTH PARTIES.
- (2) ON THE FOLLOWING OCCASIONS, THE HANDLING OF THE PROBLEM SHOULD BE DECIDED THROUGH DISCUSSION AND AGREEMENT BETWEEN RESPONSIBLE PERSONS OF THE BOTH PARTIES.
  - (1) WHEN A QUESTION IS ARISEN IN THE SPECIFICATIONS.
  - (2) WHEN A NEW PROBLEM IS ARISEN WHICH IS NOT SPECIFIED IN THIS SPECIFICATIONS.
  - (3) WHEN AN INSPECTION SPECIFICATIONS CHANGE OR OPERATING CONDITION CHANGE IN CUSTOMER IS REPORTED TO HITACHI, AND SOME PROBLEM IS ARISEN IN THIS SPECIFICATION DUE TO THE CHANGE.
  - (4) WHEN A NEW PROBLEM IS ARISEN AT THE CUSTOMER'S OPERAT-ING SET FOR SAMPLE EVALUATION IN THE CUSTOMER SITE.

THE PRECAUTION THAT SHOULD BE OBSERVED WHEN HANDLING LCM HAVE BEEN EXPLAINED ABOVE. IF ANY POINTS ARE UNCLEAR OR IF YOU HAVE ANY REQUESTS, PLEASE CONTACT HITACHI.

| KAOHSIUNG HITACHI    |      |            | Sh. |                          |      |        |
|----------------------|------|------------|-----|--------------------------|------|--------|
| ELECTRONICS CO.,LTD. | DATE | Oct.12.'99 | No. | 7B64PS 2712-SP10Q003-T-4 | PAGE | 13-1/1 |

### 14. DIGITIZER TECHNICAL SPECIFICALION

#### 14.1 RATINGS

#### 14.1.1 ABSOLUTE MAXIMUM RATINGS

| ITEM                  | SPECIFICATIONS     | COMMENT      |
|-----------------------|--------------------|--------------|
| OPERATING VOLTAGE     | 7VDC max           |              |
| CONTACT CURRENT       | 25mA max           |              |
| OPERATING TEMPERATURE | -0~60°C(20~90%RH)  | WITHOUT      |
| STORAGE TEMPERATURE   | -20~70°C(20~95%RH) | CONDENSATION |

#### 14.1.2 OPERATING CONDITIONS

| ITEM              | SPECIFICATIONS                          |
|-------------------|---|
| OPERATING VOLTAGE | 5VDC                                    |
| CONTACT CURRENT   | 10~25mA                                 |
| ACTUATION FORCE   | 10~60g (TIP RADIUS 0.8, POLYACETAL PEN) |

#### 14.2 MECHANICAL STRENGTH

14.2.1 INPUT METHOD & ACTUATION FORCE

| INPUT METHOD | ACTUATION FORCE | COMMENT               |
|--------------|-----------------|-----------------------|
| PEN          | 5~60 g          | R0.8, POLYACETL PEN   |
| FINGER       | 5~80 g          | R0.8, SILICONE RUBBER |

14.2.2 SURFACE HARDNESS 2H MIN. TEST METHOD : JIS-K5400.

#### 14.3 OPTICAL CHARACTERISTICS

14.3.2 LIGHT TRAMSMISSION : OVER 80%.

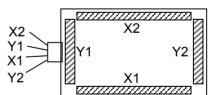
14.3.2 HAZE : 4~8%

14.3.3 NEWTON RING : NONE APPEARANCE.

#### 14.4 ELECTRICAL CHARACTISTICS

#### 14.4.1 CIRCUIT RESISTANCE (CLOSED)

| TERMINAL | CONDUCTIVE RESISTANCE |  |  |  |  |  |
|----------|-----------------------|--|--|--|--|--|
| X1-X2    | 350~1100Ω             |  |  |  |  |  |
| Y1-Y2    | 250~600Ω              |  |  |  |  |  |



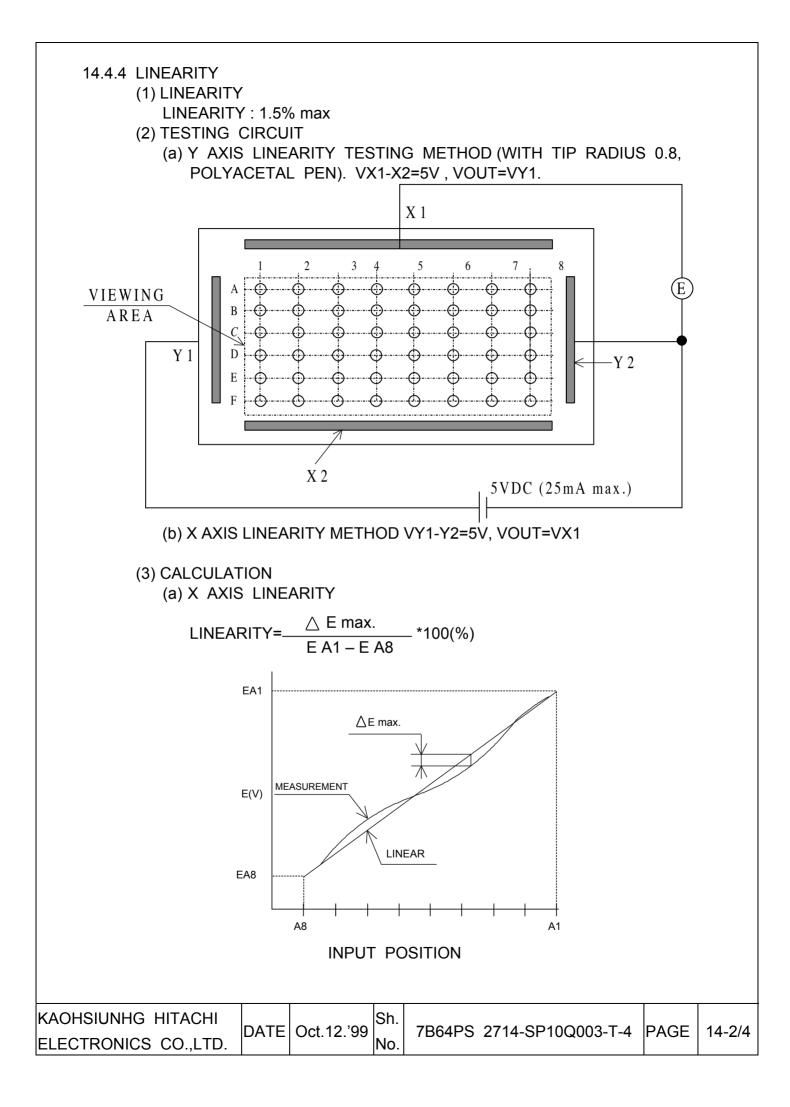
#### 14.4.2 CIRCUIT RESISTINCE (OPEN)

| TERMINAL | INSULATION RESISTANCE |
|----------|-----------------------|
| X-Y      | 20MΩ Min              |
|          |                       |

#### OPERATING VOLTAGE : 25VDC

# 14.4.3 BOUNCE CHATTERING 10msec MAX.

| KAOHSIUNHG HITACHI    | БАТЕ | Sh            |                          |      | 1 1 1 1 |
|-----------------------|------|---------------|--------------------------|------|---------|
| ELECTRONICS CO., LTD. | DATE | Oct.12.'99 No | 7B64PS 2714-SP10Q003-T-4 | PAGE | 14-1/4  |



#### 14.5 ENVIRONMENTAL TESTING

| ITEM               | CONDITIONS                        | CRITERIA           |  |  |  |
|--------------------|-----------------------------------|--------------------|--|--|--|
| HIGH TEMPERATURE   | 70°C : 240h & 25°C : 24h          |                    |  |  |  |
| STORAGE            |                                   |                    |  |  |  |
| LOW TEMPERATURE    | -20°C : 240h & 25°C : 24h         | AFTER TESTING      |  |  |  |
| STORAGE            |                                   | MUST TO MEET       |  |  |  |
| TEMPERATURE        | -30°C ←→ 80°C : 10 CYCLES         | THE SPECIFICATIONS |  |  |  |
| CYCLE              | (30) (60) (30) : MINUTES & 25°C : | OF THE ELECTRICAL, |  |  |  |
|                    | 24h (WITHOUT CONDENSATION)        | MECHANICAL &       |  |  |  |
| HUMIDITY STORAGE   | 60°C , 90%RH. 240h & 25°C, 24h    | OPTICAL            |  |  |  |
| DURABILITY FOR PEN | 250g (SPEED : 3 TIMES / SEC)      | CHARACTERISTICS.   |  |  |  |
| HITTING            | 0.8R, POLYACETAL PEN 1 MILLION    |                    |  |  |  |
|                    | ACTIVATIONS                       |                    |  |  |  |
| DURABILITY FOR PEN | 250g , 0.8R, POLYACETAL PEN       |                    |  |  |  |
| SELECTIONS         | 100 THOUSAND JANPANESE WORD       |                    |  |  |  |
|                    | IN A 20mm*20mm PLACE              |                    |  |  |  |
|                    | (SPEED : 3000 WORDS/HR)           |                    |  |  |  |

14.6 APPEARANCE SPECITICATION

14.6.1 VIEWING AREA

PLEASE REFER PAGE 10-2/3, 10.3 APPEARANCE SPECIFICATION

14.6.2 OUT OF VIEWING AREA

| CONDUCTING PRINT<br>PATTERN INDENTATION             | J    |            | BE         | LOW 0.3                           |      |
|---|------|------------|------------|-----------------------------------|------|
| CONDUCTING PRINT<br>PATTERN GAP                     |      |            |            | MORE THAN 0.15                    |      |
| WITHIN VIEWING AREA<br>CONDUCTING PASTE<br>ENTRANCE |      |            |            | VIEWING AREA<br>BELOW0.5          |      |
|   |      |            |            |                                   |      |
| KAOHSIUNHG HITACHI<br>ELECTRONICS CO.,LTD.          | DATE | Oct.12.'99 | Sh.<br>No. | 7B64PS 2714-SP10Q003-T-4 PAGE 14- | .3/4 |

DAT

#### 14.6.3 GLASS INDENTATION

| ITEM                          | SPECIFICATIONS  |
|-------------------------------|---|
| COMMON                        | X     Y     Z       X     Y     Z       Z     <=5.0 <=3.0 <=t                                     |
| CORNER<br>BROKEN              | X     Y     Z       Z     X     Y     Z       Z     BUT, INDENTATION CAN NOT INCLUDING SEAL AREA. |
| INDENTATION WITNIN<br>PATTERN | Y<=1 IS IGNORE.<br>BUT,MUST TO MEET THE<br>SPECIFICATION OF CONDUCTING<br>PATTERN INDENTATION.    |
| PROCEEDING<br>CRACK           | NONE  |

14.6.4 OTHERS

(1) THERE IS NOT ANY WRINKLE ON THE PET FILM.

(2) THERE IS NOT ANY FISH-EYE AND NEWTON RING.

| KAOHSIUNHG HITACHI   |      | Oct 12 '00 | Sh. | 7D64D6 2714 6D100002 T 4 |      | 1 1 1 1 |
|----------------------|------|------------|-----|--------------------------|------|---------|
| ELECTRONICS CO.,LTD. | DATE | Oct.12.'99 | No. | 7B64PS 2714-SP10Q003-T-4 | PAGE | 14-4/4  |